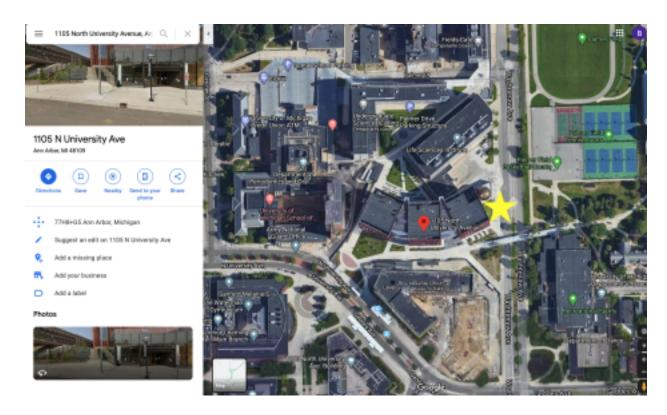


LITTLE EXPLORERS DROP OFF/PICK UP

Drop Off/Pick Up Location:

The Museum's address is 1105 North University Ave, but the curb cut is on Washtenaw Ave **between Palmer Rd and Geddes Ave.** It is indicated by the yellow star on the map below.. There is a curb cut where you can pull in and an intercom you use to gain access to the building.





LITTLE EXPLORERS (ages 4-5)

DROP OFF

- You must check in with Camp Staff to drop your child off, between **8:00am** and **8:30am**.
- There is a curb cut where you can pull in and drop your child off.
- You must **check in with Camp Staff** to ensure your child has been signed in before leaving.



CURB CUT OFF WASHTENAW.
DROP OFF AND PICK UP HERE.

If you are not driving to drop off your child, you will walk to the curb cut on Washtenaw Ave and check in with the Camp Staff with the clipboard to drop off your child. The museum's entrances will be locked.

LATE ARRIVAL

• If you arrive **after 8:30am**, you will need to use the callbox located to the right of the entrance to call Camp Staff to be let into the building.



- Another museum staff member may answer the callbox, so please say you are dropping off a camper for camp so they can radio for Camp Staff.
- A Camp Staff member will meet you in the Lower Level Lobby to check your child in.



Callbox.

Please let us know if you will be arriving late.

PICK UP

- Between **12:00-12:15**, there will be Camp Staff outside for pick up.
- There is a curb cut where you can pull in and pick your child up.
- Please stay in your car, we will check IDs from the curb cut and then send
 your child out to your car. PLEASE HAVE YOUR ID READY. Only the people
 authorized to pick up your child, may pick them. The name(s) listed on
 child's completed Registration Form are the only people we will release
 your child to. Camp Explorations takes the safety of your child very
 seriously, and part of our responsibility is seeing each child leave with an



authorized adult each day. We reserve the right to ask for ID at Pick Up and will be asking for ID so please have it ready.



CURB CUT OFF WASHTENAW.
DROP OFF AND PICK UP HERE.

If you are not driving to pick up your child you can walk to the curb cut and check in with the Camp Staff with the clipboard to pick up your child.

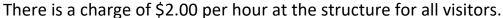
If you need to pick up your child **EARLY**, **please let us know in advance** so we can ensure your child will be ready to go when you arrive.

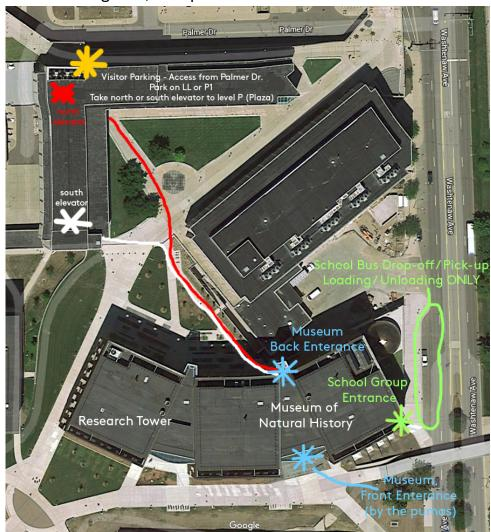
PARKING

If you need to park, you can park in the visitor parking section of the Palmer Parking Lot. Visitor Parking is located on level "LL", and "P1". From Washtenaw Avenue, turn on Palmer Drive, proceed approximately 100 yards to the 2nd parking entrance on your left that is marked "Visitor Parking". When you enter the Garage from the parking structure, you would be on P2.



Once parked, look for the "North" elevator or the "South" elevator. You can take either of those elevators to get to the museum. Press "P" to take you to the Plaza Level. The elevators will open right by the exits on the Plaza level. Head outside and you'll be able to see the backside of the museum! Please note that the Museum entrances will not be open until 10am.





Alternative Parking Options: The closest alternative parking structure is Forest Street Structure located at 650 S Forest Ave, Ann Arbor, MI 48104